

Mellow



EHL PROFILES





Our panels are made from the Nordic pine that we've used in our climate for decades. And with everything from the latest inspiration to the tools and tips, we`ll guide you through your entire redesign projectevery step of the way.

USAGE

Ready made wall panels are easy to mount with screws or glue. Backplate of the panel is made out of low gloss trated HDF and the wooden slats are waxed or painted.

Colored Wood Panels



semi-transparent oak / black



brushed white-black / black



semi-transparent white / gray



Size:

300 x 2400mm



Thickness:

13mm




Package:

2pc. / 1.44m₂



Weight: 8.5kg



single panel

HOW TO INSTALL

SPECIFICATION

Panel width: 300mm

Panel weight: 4kg Slat width: 27mm Slat depth: 10mm Gap width: 13mm

Panel height: 2400mm Panel depth: 13mm

Panel coverage: 0.72sqm

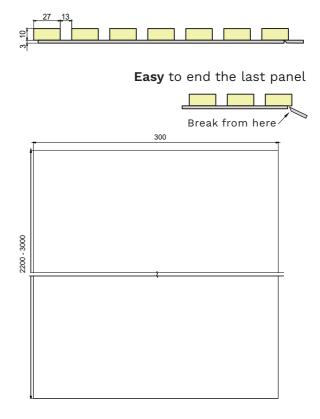









EHL Profiles Group Ruusi tee 12 | Suure-Jaani 71502 Viljandi county | Estonia sales@ehlprofiles.com



ehlprofiles.com



EHL PROFILES

Share your style Tag @ehlprofiles on Instagram, and we'll choose our favourites to feature. $\begin{tabular}{l} \end{tabular} \label{table}$